

ASSEMBLY INSTRUCTIONS

Drop Leaf Roll Cart

#76178 - Medium Pine Finish #76180 - Matte Black Finish



CUSTOMER SERVICE AND REPLACEMENT PARTS:

FOR FASTER SERVICE ON PARTS OR HELP, PLEASE GO TO OUR WEBSITE AT <u>WWW.ADEPTUS.COM</u>; OR CALL TOLL FREE 1.888.ADEPTUS (1.888.233.7887) FOR ASSEMBLY QUESTIONS. MON-FRI 10 A.M. TO 4 P.M. E.S.T., CLOSED HOLIDAYS

IF YOU CALL, PLEASE HAVE ON HAND:

- PRODUCT NAME AND STOCK NUMBER
- WHEN AND WHERE THE UNIT WAS PURCHASED
- P.O. NUMBER FROM THE BOTTOM OF THIS PAGE

IF WE ARE BUSY HELPING OTHER CUSTOMERS, PLEASE LEAVE YOU NAME AND NUMBER TO RECEIVE A RETURN CALL.
YOUR RETAILER MAY ALSO PROVIDE SERVICE OR PARTS.

HELPFUL OVERALL:

- SAVE THESE INSTRUCTION SHEETS AND THE BOX UNTIL YOU ARE SATISFIED WITH THE ASSEMBLY.
- DO NOT GLUE THE PARTS OF THE UNIT TOGETHER UNLESS YOU HAVE TESTED THE ASSEMBLY FIRST.
- PERFORM THE ASSEMBLY ON A CLEAN HARD SURFACE USING THE FLATTENED CARTON OR A TOWEL
 TO PROTECT THE SURFACE AND THE FINISH OF THE UNIT. DO NOT ASSEMBLE ON CARPET.

VISIT <u>WWW.ADEPTUS.COM</u> TO REGISTER YOUR PRODUCT AND SEE THE COMPLETE ADEPTUS LINE. REGISTRATION IS REQUIRED FOR PARTS REQUESTS.

THANK YOU FOR YOUR PURCHASE AND WELCOME TO ADEPTUS!

NOTICE: THE WRITTEN INSTRUCTIONS CONTAINED HEREIN ARE COPYRIGHTED. (C)



Many People, One Thought

PROVIDING QUALITY SOLID WOOD FURNITURE AT AN AFFORDABLE PRICE HAS BEEN A GROUP EFFORT. FROM CONCEPT TO PRODUCT DESIGN, MANUFACTURING AND RETAILING, EACH AREA FOCUSES ON THE DETAILS THAT WILL ASSURE YOU A LOW PRICE. BUT NEVER AT THE EXPENSE OF FUNCTION, STYLING, OR GOOD SENSE.

A "READY - TO - ASSEMBLE" ITEM REDUCES TRANSPORTATION AND WAREHOUSING COSTS WHICH HELP YOUR RETAILER KEEP THEIR PRICES REASONABLE. NOW, YOU ARE JOINING "TEAM ADEPTUS"

WITH THE FINAL STEP, ASSEMBLY.

· YOUASSEMBLE, YOUSAVE ·

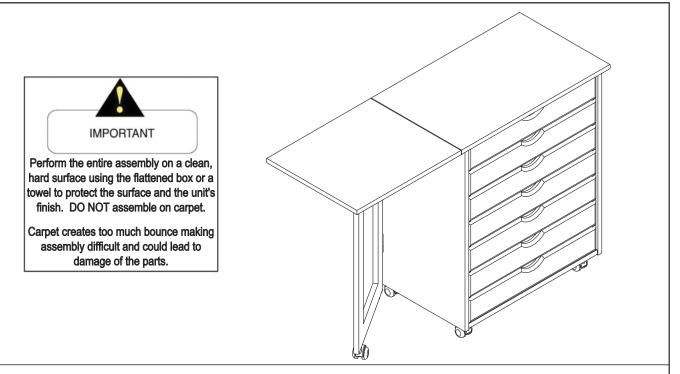
WELCOME TO ADEPTUS!

This is a SOLID WOOD product:

We inspect all wood, and follow quidelines to pass quality inspections. Solid wood furniture has knots, small cracks, and what may look like blemishes. These characteristics are a natural by product of producing furniture from natural material.

We take extra care with our drawer parts:

- 1. We use real wood drawers sides.
- 2. The drawer sides are not painted to help protect your clothes from chemical odors and residue.
- 3. Finely sanded drawer parts eliminate snags when storing your clothes.



PLEASE NOTE:

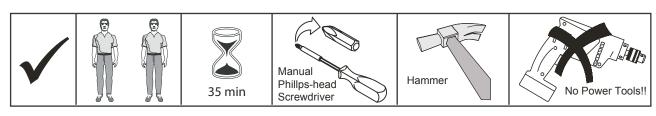
DOWELS (PARTA) VARY EVER SO SLIGHTLY. IF A DOWEL (PARTA) IS LOOSE, WE PREFER YOU CALLOUR TOLL FREE NUMBER FOR ADDITIONAL DOWELS -VS GLUING THE DOWEL.

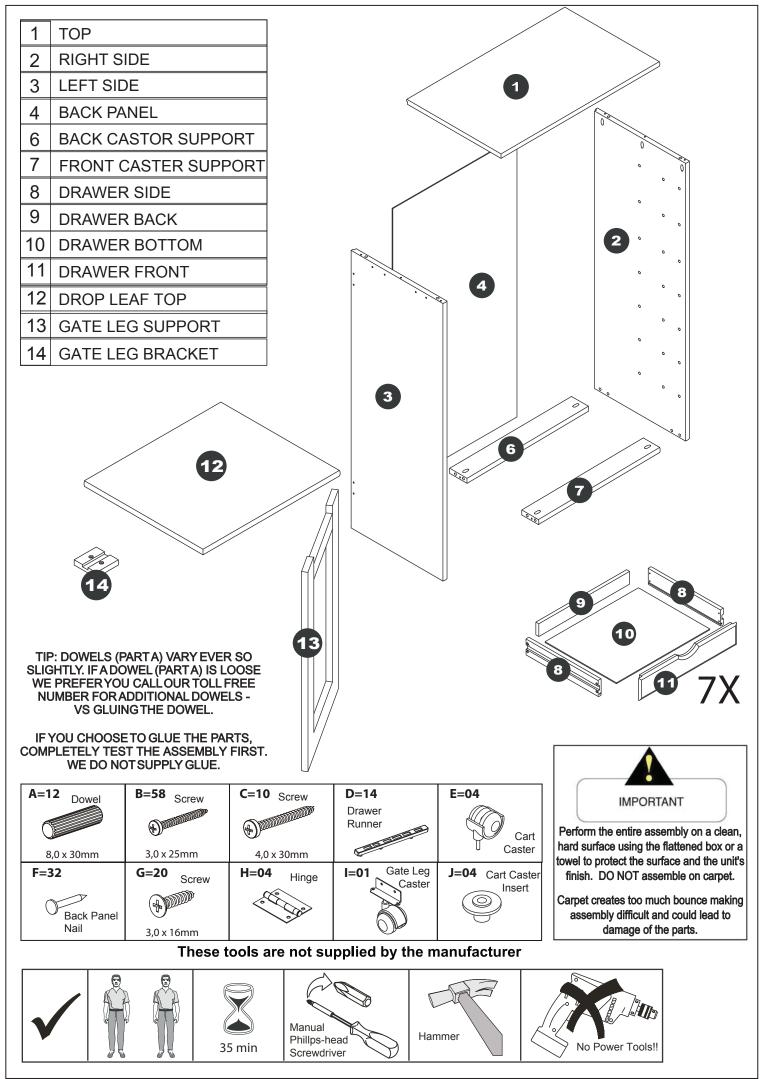
IF YOU CHOOSE TO GLUE THE PARTS, COMPLETELY TEST THE ASSEMBLY FIRST. WE DO NOT SUPPLY GLUE.

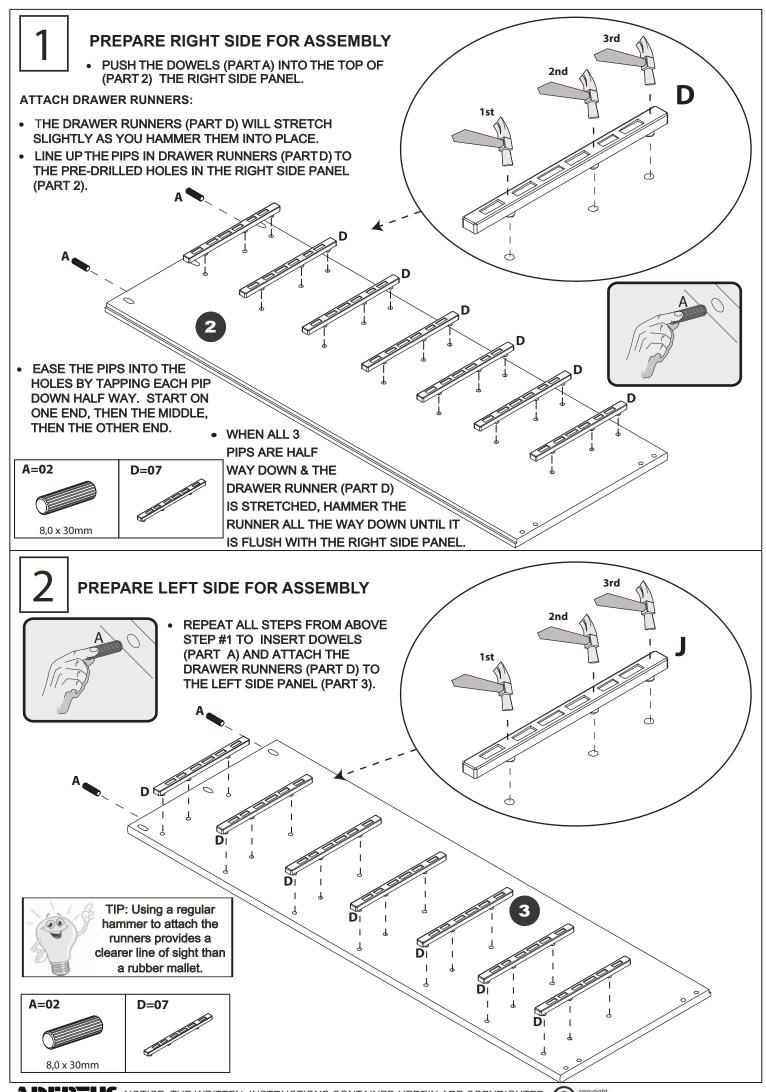
Safety and Care Advice

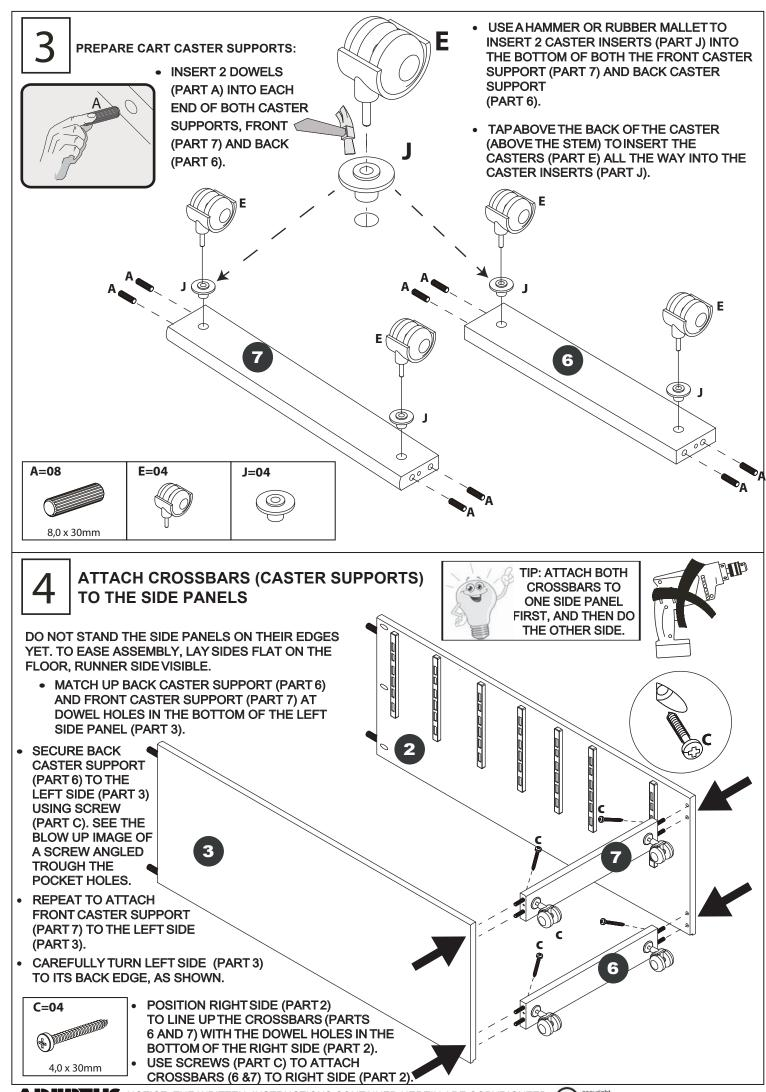
- · Check you have all the components and tools listed on pages 3 & 4.
- · Remove all fittings from the plastic bags and separate them into their groups.
- · Keep children and animals away from the work area, small parts could choke if swallowed.
- · Make sure you have enough space to layout the parts before starting.
- · Do not stand or put weight on the product, this could cause damage.
- · Assemble the item as close to its final position (in the same room) as possible.
- · Opened box can be used to protect your floor or counter during assembly.
- · Assembly is easier for drawer parts on a counter.
- · Parts of the assembly will be easier with 2 people.
- · We do not recommend the use of power drill/drivers for inserting screws, as this could damage the unit.
- · Only use hand screwdrivers.
- · Dispose of all packaging carefully and responsibly.

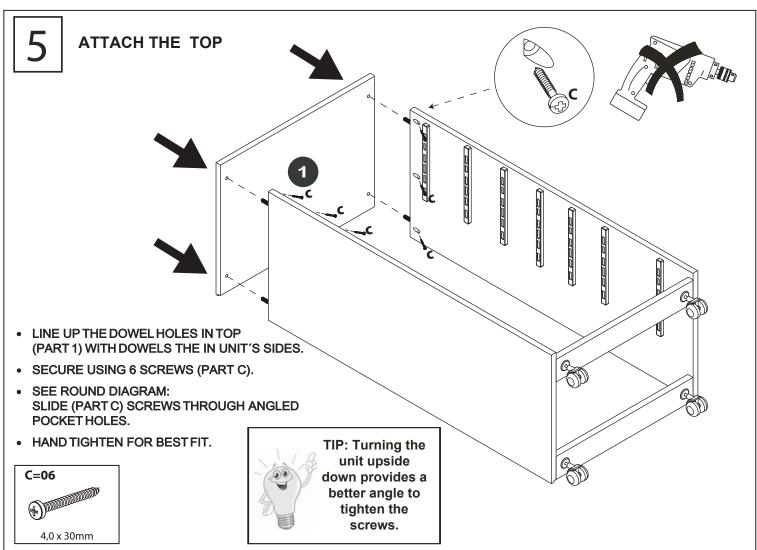
These tools are not supplied by the manufacturer.

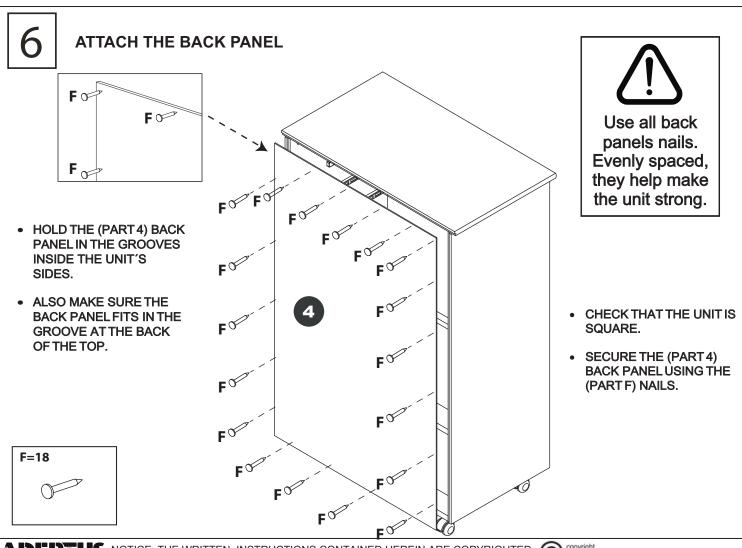


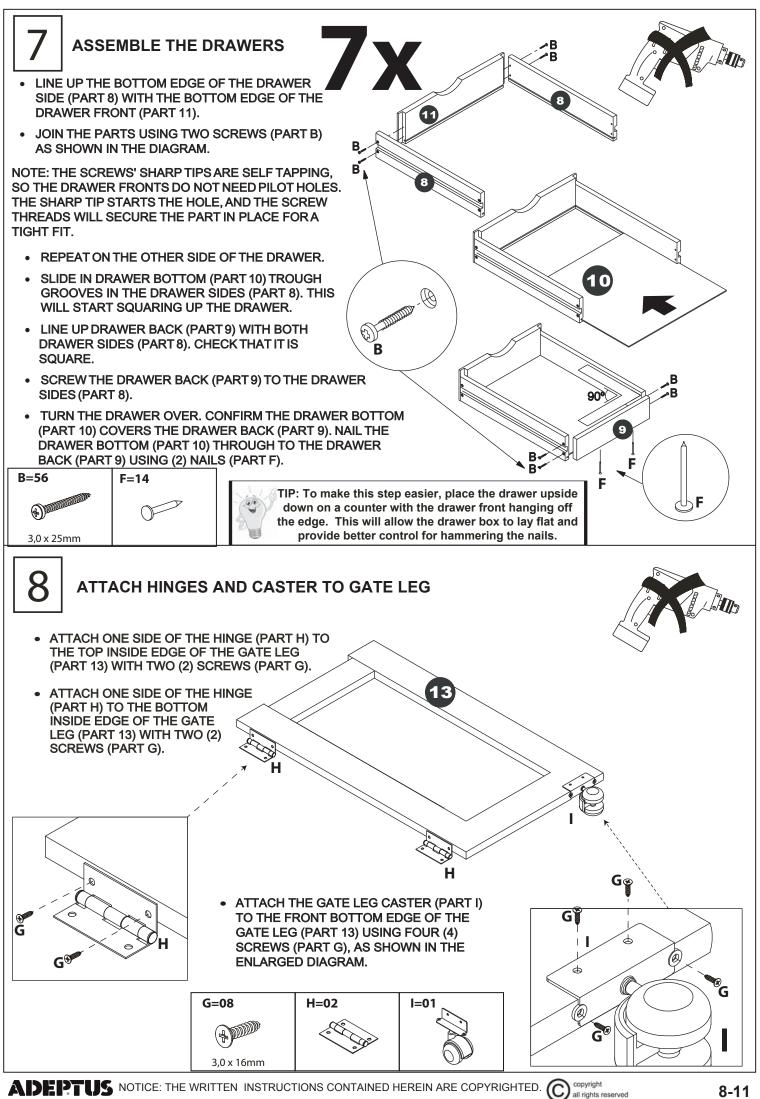


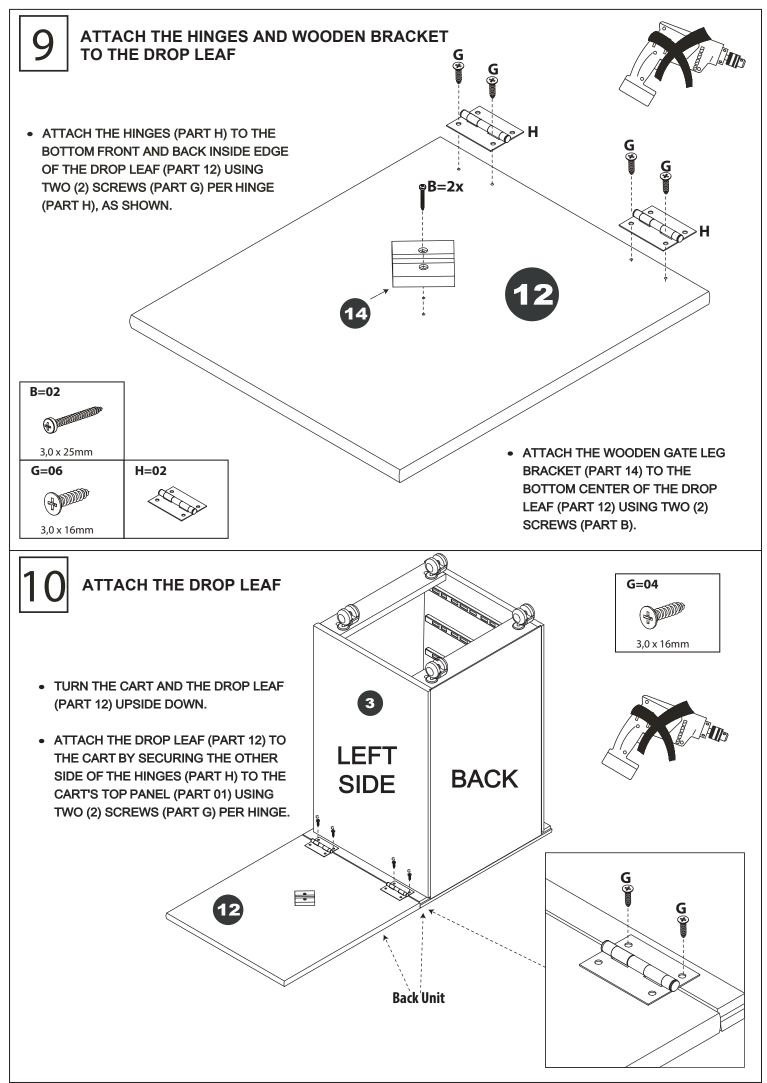


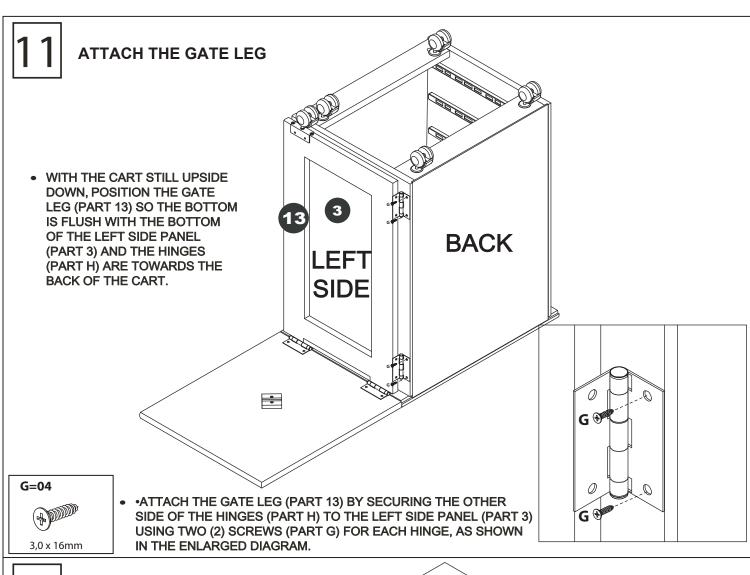


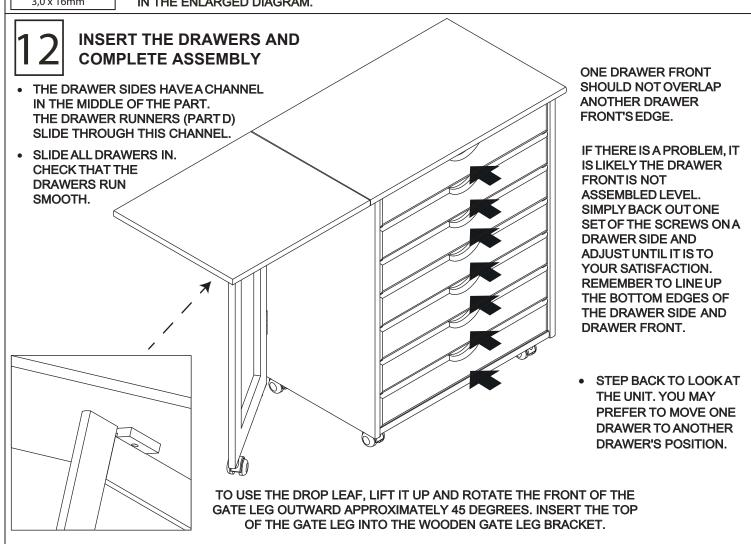




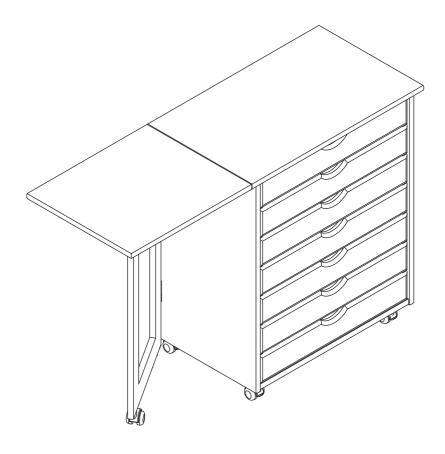








COMPLETED ASSEMBLY: THANK YOU FOR YOUR PURCHASE, AND WELCOME TO ADEPTUS!



USE AND CARE INSTRUCTIONS:

CARE INSTRUCTIONS:

- NORMAL USE: WIPE WITH A CLEAN CLOTH.
- WHEN NEEDED TO CLEAN SCUFFS:WIPE CLEAN WITH A SLIGHTLY DAMP CLOTH AND A MILD CLEANER. THEN WIPE DRY WITH A CLEAN CLOTH.
- IF YOU OIL OR WAX THIS FURNITURE, IT WILL MORE QUICKLY DEVELOP A PATINA AND DARKEN.

USE:

MULTI-PURPOSE MOBILE STORAGE UNIT FOR HOME, OFFICE, CRAFT ROOM, KITCHEN, OR GARAGE.